

LP SERIES Commercial/Residential Portable Generators

LP3250

A/C Rated Output Watts: 3250 A/C Maximum Output Watts: 3750

LP3250

Model 6000 UPC Number: 696471060003 Emissions Certification: 49-State



features

- LESS HASSLE THAN GASOLINE
- LOWER EMISSIONS THAN GASOLINE
- USES STANDARD 20LB LP TANK (NOT INCLUDED)
- INTEGRATED LP FUEL TANK HOLDER
- EFFORTLESS MOBILITY AND FOLDABLE HANDLE
- EASY ACCESS CONTROLS
- LONG-LIFE GENERAC OHV ENGINE

customer connections

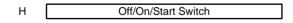
Connection Outlets

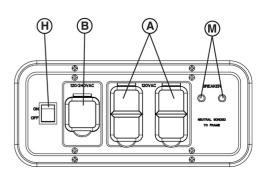
| А | (4) 5-20R 120V |
|---|----------------|
| В | 1xL14-20R |
| | |

Circuit Breakers

| М | (1) 15A |
|-----|----------|
| 101 | (1) 13/1 |

Other Features





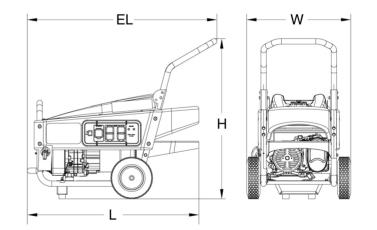
specifications

| Product Series | LP3250 |
|----------------------------|---------------------|
| Model | 6000 |
| Configuration/Emissions | 49-State |
| A/C Rated Output Watts: | 3250 |
| A/C Maximum Output Watts: | 3750 |
| A/C Voltage | 120/240 VAC |
| A/C Frequency | 60 Hz |
| Rated 120/240 VAC Amperage | 27A@120V/13.5A@240V |
| Max 120/240 VAC Amperage | 31A@120V/15.6A@240V |
| Engine Displacement | 212cc |
| Engine Type | OHV |
| Engine RPM | 3600 |
| Recommended Oil | SAE30 |
| Lubrication Method | Splash Sump |
| Choke Type | Manual Lever |
| Fuel Shut Off | Manual Lever |
| Idle Control | No |
| Starting Method | Manual |
| Battery | N/A |
| Battery Size | N/A |
| Low Oil Shutdown Method | Low Level |
| | |

| Start Switch Type | On/Off Toggle |
|---------------------------|---------------------|
| Switch Location | On Control Panel |
| Single-Point Lifting Eye | N/A |
| Fuel Gauge | N/A |
| Fuel Tank Capacity (Gal) | N/A |
| Fuel Tank Capacity (Ltrs) | N/A |
| Run Time at 50% (Hours) | 9.00 |
| Cord Set | N/A |
| Handle Style | Folding Interlocked |
| Wheel type | 9.5" Solid Wheels |
| Maintenance Kit | Sold Separately |
| Warranty - Residential | 2 Year |
| Warranty - Commercial | 1 Year |
| | |

dimensions and weights

| Length (L) | 39.0 |
|-----------------------|-------|
| Width (W) | 23.6 |
| Height (H) | 24.7 |
| Extended Length (EL) | 42.7 |
| Carton Length | 35.0 |
| Carton Width | 19.3 |
| Carton Height | 23.2 |
| Unit Weight (Ibs) | 137.0 |
| Shipping Weight (lbs) | 151.0 |
| | |





Generac Power Systems, Inc. • S45 W29290 HWY. 59, Waukesha, WI 53189 • generac.com © 2011 Generac Power Systems, Inc. All rights reserved. All specifications are subject to change without notice. Bulletin 01933305BY/Printed in U.S.A.8/8/2011

2 of 2